

# H H H HENNA #1 IN THE WORLD\* COLOR PAL





Irina Levchuk and Natalia Krasnoperova — the creators of BROWXENNA  $^{\textcircled{B}}$  brand, founders of Lash&Brow Design Academy by Irina Levchuk.

### HENNA FOR EYEBROWS BROWXENNA® IS...

- $\checkmark$  The first product on the market created specially for the eyebrows based on henna;
- ✓ The product for eyebrows, which colors not only the hairs but also the skin;
- ✓ Coloring product for eyebrows, which is available in 15 shades;
- ✓ The product, which is chosen by over 20,000 customers in 43 countries;
- ✓ The BROWXENNA<sup>®</sup> brand includes not only the coloring product but also the wide range of professional products for eyebrows coloring;
- ✓ The brand has its educational centers you can learn how to work with BROWXENNA® at Lash&Brow Design Academy by Irina Levchuk, as well as at representatives of team BROWXENNA® BROWXENNA® Brand Trainers.

### HOW TO PREPARE EYEBROWS FOR COLORING?

Clean the area of the eyebrows of makeup with micellar water. Do not use oil-based products — they will prevent the fixation of henna. For more thorough cleaning of the eyebrows, use the Shampoo-foam for deep cleansing of eyebrows BROWXENNA®. It gently and deeply cleanses the eyebrow hairs and skin surface, and also has the effect of light peeling: gently removes dead skin particles, contributing to a better fixation of color. Rinse the shampoo with Two-Phase Tonic for Henna Washing Off BROWXENNA®.

### HOW TO PREPARE THE COMPOSITION FOR EYEBROWS COLORING?

To prepare the coloring composition use Mineral solution for henna mixing BROWXENNA®. Add 4-8 drops of the solution to the coloring composition (the amount of composition is equivalent to 2 rice grains). Mineral solution for henna mixing BROWXENNA® does not contain impurities, foreign additives, and metals; it guarantees and prolongs the result of tinting.

Mix thoroughly the composition. If necessary, add the mineral solution to the coloring composition to obtain the consistency of soy sauce.

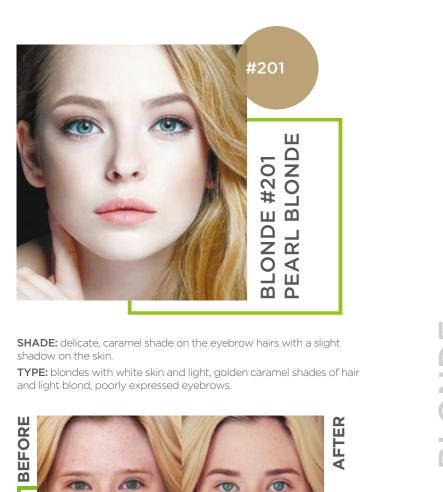
# HOW LONG SHOULD I KEEP THE COLORING COMPOSITION ON THE EYEBROWS?

Brow henna BROWXENNA® is applied in several layers. Be sure to wait until the previous layer is completely dried before applying the next one. To obtain a more intense result of tinting, the time of application of the composition on the eyebrows can reach 25 minutes from the moment of application of the first layer.

### WHAT SHOULD I USE TO REMOVE THE COLORING COMPOSITION FROM THE EYEBROWS?

After the last layer of the coloring composition has completely dried, moisten the composition and remove it from the eyebrows with a cotton pad moistened with Two-Phase Tonic for Henna Washing Off BROWXENNA®. The tonic does not wash the pigment from the hair and skin.





#201



Using BROWXENNA®, you can create perfectly contoured eyebrows, fill in the gaps and improve natural color.

To get a colder shade and a light shade on the skin, add a little of **«Graphite concentrate»** to the finished mixture of henna and mineral solution (5% of the total mixture volume). You will get an ash-pearl color with a beautiful graphite tint.


#110

5%



**SHADE:** light, natural golden blond shade on the hairs and a light trace on the skin with a light brown/olive undertone.

**TYPE:** natural blondes with golden hair shades, with poorly expressed eyebrows in golden tones.



Add a small amount of **«Rich Taupe» #103** from the Brunette palette (up to 25% if you don't want to darken the color) for a cooler, softer ash golden hue with a slight haze on the skin.

Try this mix



# - COLORS BROWXENNA®

All shades of the BROWXENNA® palette can be used both separately and mixed.



**SHADE:** soft chestnut color with a light golden chestnut undertone. It leaves a translucent haze of a coffee-nut shade on the skin.

**TYPE:** blondes with honey or wheat-golden highlights, light brown-haired women with slight reddish or brown hair undertones, with «faded in the sun» effect.



Mix **Blonde #203** and **Brunette #102** in a ratio of 60%/40% for a rich, but soft brown shade with a noble golden undertone.




- COLORS BROWXENNA® (i

Henna for eyebrows BROWXENNA® is a unique product for persistent coloring of eyebrows with the tattooing effect. Color remains for up to 14 days on the skin and up to 6 weeks on the hairs.



**SHADE:** warm, soft, gentle, medium-light shade with golden-red undertones. It doesn't darken the hairs. Has a slight shadow on the skin. **TYPE:** girls with natural blond with a warm shade of hair and with a soft light reddish hue.




Mix **Blonde #204** and **Blonde #205** in a ratio of 70%/30% or 60%/40%. You will get a very beautiful, perfect brown shade of medium saturation with a noble undertone.





# COLORS BROWXENNA®

Henna for eyebrows BROWXENNA® is a coloring product for eyebrows, which is presented in 15 shades. Shades can be used in pure form or mixed.



#205

80%



Add a small amount of Brunette #102 «Cold coffee» to Blonde #205 for a bright and cool shade with a more intense skin tone. Try a mix with any of «Blonde» shades for a brighter, warmer, and softer tone.

#102

20%



SHADE: soft brown with Italian cocoa noble undertone.

**TYPE:** girls with a neutral and warm brown, dark wheat, medium and dark brown hair, from light to dark skin.



soy sauce yogurt

::: Semi-transparent haze on cocoa-colored skin, soft color on eyebrow hairs. •••• Reveals well on light hairs.

Intense, deep, beautiful color. Suitable for overlapping old tattoo and lets create a graphical result. Darkens hairs. 



Try this mix



# **COLORS BROWXENNA®**

Innovative coloring technology restores damaged eyebrows.

Mix Brunette #101«Neutral Brown» with Brunette #102 and #103 or some «Graphite Concentrate» for a bright and cool hue. Add «Blonde» palette shades #201, #202, #203, #204 for a subtle nuance.

The shade may appear differently depending on the skin type.

#102 2 Ο ш # Ш Ш ш ш 0 C ш Ζ 0 R ШŬ

TINT: cold, coffee, dense. TYPE: girls with medium to dark hair in a neutral or cool palette and bright or brown eyes.

Try different consistencies: ... milk soy sauce


yogurt

- Soft, cool taupe, medium-rich skin tinting.
- Intense, deep brown with a cool undertone.
- Graphic result. Brightly colored eyebrow hairs. Perfect overlap of the old tattoo.





Try this mix





COLORS **BROWXENNA®** 

Henna BROWXENNA® takes care of damaged and weak hairs, restoring eyebrow growth by 60%.

Try to add Brunette #103 or Graphite Concentrate for a brighter and cooler look and «Blonde» palette shades # 201, # 202 #204 for a subtle nuance.

The shade may appear differently depending on the skin type.



SHADE: cold, intense graphite brown, dark, dense. The darkest shade of the «Brunette» palette.


**TYPE:** girls with swarthy and dark skin, dark brunettes, can be carefully used for platinum blondes in «milk» and «soy sauce» consistencies.



Try different consistencies:

soy sauce yogurt

- Cold, natural, ash brown color, medium intensity mark on the skin. Noticeable graphics, medium darkening of hairs.
- Intense, deep graphite brown color.
- Bright, cold eyebrow hair color. Perfect overlap of the old tattoo. Dense mark on the skin.





# COLORS **BROWXENNA®**

BROWXENNA<sup>®</sup> is simple and convenient to use, smart bottle applicator allows you to adjust the optimal size of the portion of henna.

Use the mix of Brunette #101 and Brunette #103 shades of henna BROWXENNA® In a ratio of 80%/20% for a neutral brown shade.

The shade may appear differently depending on the skin type.



TINT: classic dark brown with a slight hint of dark chocolate. TYPE: suitable for girls with rich brown hair and brown eyes.



Try different consistencies: ::: milk soy sauce

yogurt

- Soft, classic brown
- Dark, velvet brown tone. Perfect overlap of the old tattoo. Visible mark on the skin.





# COLORS **BROWXENNA®**

ĺ

BROWXENNA® products are used by brow artists in 48 countries.

Use the mix of Brunette #104 with «Blonde» line shades to neutralize yellowness. The 30% of **#104** is enough to neutralize the yellowness of #202, #204, #201 shades.

The shade may appear differently depending on the skin type.



TINT: deep chestnut brown. TYPE: girls with dark brown hair with a copper tint.

Try different consistencies: ••• milk

soy sauce yogurt

Soft chestnut brown.

Dense, bright, dark chocolate chestnut tone with a cold haze and bright hair coloration. Perfect overlap of the old tattoo. Expressive mark on the skin.





# COLORS **BROWXENNA®**

Henna BROWXENNA® takes care of damaged and weak hairs, restoring eyebrow growth by 60%.



The shade may appear differently depending on the skin type.



### TINT: noble and natural taupe.

**TYPE:** light and dark fair-haired girls with green, gray, brown eyes. Suitable for both light and dark skin types.

# ::: milk

Try different consistencies: soy sauce yogurt

- A light shade of natural light brown color. Suitable for any blond type, ideal for cold blondes.
- Velvet and deep dusty brown color. Visibly emphasizes light eye tones.





COLORS **BROWXENNA®** 

BROWXENNA® products are used by brow artists in 48 countries.

Brunette #106 «Dusty Brown» can be used in mixes with blonde shades of BROWXENNA® henna to neutralize yellowness.

The shade may appear differently depending on the skin type.



TINT: deep black-brown color. One of the darkest colors on the palette.

**TYPE:** bright girls who prefer maximum color – brown-haired women and brunettes.



soy sauce yogurt

- Semi-transparent shadow of a beautiful gray shade. Neatly shapes both ash and dark eyebrows.
- Intense black-brown shade. Gives a graphical effect and intensive colors.





# COLORS **BROWXENNA®**

Henna BROWXENNA® takes care of damaged and weak hairs, restoring eyebrow growth by 60%.

Brunette #107 shade is the darkest in BROWXENNA® palette, almost black. The tone depth -1. It can be used in mixes with light shades of henna BROWXENNA® to raise the tone depth level.

I The shade may appear differently depending on the skin type.



**TINT:** warm brown with pronounced burgundy notes. A noble subtle shade of wine bark color.

**TYPE:** girls with red hair. Emphasizes light and light eyebrows.

### Try different consistencies:

ppreptit

THE

::: milk soy sauce yogurt 🛛

- Light brown shade with a red tint. Suitable for girls with a warm leather subtone.
- Saturated pleasant warm brown color. Does not darken hairs, saturating them with color.





COLORS **BROWXENNA®** 

(1

Henna BROWXENNA® takes care of damaged and weak hairs, restoring eyebrow growth by 60%.

Use the #108 «Wood Wine» in a mix with #101 or #203 to get lighter reddish tones.

The shade may appear differently depending on the skin type.

# **BROWXENNA® CONCENTRATES**



Amber concentrate makes shades warmer or adds redness. The concentrate cannot be used separately from the basic henna shades!





The concentrate is used to darken henna shades or to achieve a cool shade.

# **BROWXENNA® SETS**

Brow

Xenna ONDE #

BROWXENNA® is the first henna developed specially for eyebrows. Due to natural ingredients - Lawsonia, Indigofera, henna gives the tone to the eyebrows. Coloring effect lasts up to 14 days on the skin and up to 6 weeks on the hairs.

## **BLONDE SET**

### EYEBROW HENNA SET BROWXENNA® «BLONDE»

is suitable for working with clients with light eyebrows. Shades presented in the set allow you to add texture and density of color to the eyebrows of blondes but do not darken the hairs. Set **«BLONDE»** consists of three shades and is designed for 280-300 procedures. Shades can be used individually or mixed.



Brow

Xenn

Brow

Xenna

# **BRUNETTE SET**

### EYEBROW HENNA SET BROWXENNA® «BRUNETTE»

is suitable for brown-haired women and brunettes and ladies with darker eyebrows. The set consists of three universal shades of brown of different tones and intensity, they help to work with different types of customers. The set is designed for 280-300 procedures. Shades can be used individually or mixed.



# IF BROWS, THEN BROWXENNA®



browxenna.com



